Notes

Novel Non-nucleoside Inhibitors of HIV-1 Reverse Transcriptase. 3. Dipyrido[2,3-b:2',3'-e]diazepinones

John R. Proudfoot,* Usha R. Patel, Suresh R. Kapadia, and Karl D. Hargrave

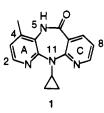
Research and Development, Boehringer Ingelheim Pharmaceuticals, Inc., 900 Ridgebury Road, P.O. Box 368, Ridgefield, Connecticut 06877

Received September 20, 1994[®]

We have explored the potential of derivatives of the dipyrido[2,3-b:2',3'-e][1,4]diazepinone ring system as inhibitors of HIV-1 reverse transcriptase (RT). These compounds are isomeric to the potent RT inhibitor nevirapine and are available via a novel Smiles rearrangement on intermediates used for the synthesis of nevirapine analogs. Derivatives of this isomeric series are weaker inhibitors of RT than corresponding nevirapine analogs, although with appropriate substitution of the A- and C-pyridine rings activity can be improved.

Introduction

Nevirapine $(1)^1$ is a potent non-nucleoside inhibitor of HIV-1 reverse transcriptase (RT) and is currently undergoing clinical evaluation as a therapeutic agent for the treatment of AIDS. In the course of the structure-activity relationship (SAR) studies which led to the discovery² of nevirapine, we found, as shown in Scheme 1, that the intermediate 4a used for the synthesis of the dipyrido[3,2-b:2',3'-e]diazepinone 6a related to nevirapine also gives, via a novel Smiles rearrangement, the isomeric dipyrido[2,3-b:2',3'-e]diazepinone **5a**.³ The isomer **5a** is a weaker inhibitor of RT than the corresponding nevirapine analog **6a** (Table 1. entries 2 and 2a). However, lipophilic substitution on the A-ring and the amino substituent at position 8 on the C-ring of dipyrido[3,2-b:2',3'-e]diazepinones^{2,4} and other tricyclic RT inhibitors related to nevirapine^{5,6} can enhance enzyme inhibition, and we hoped that similar substitution on **5a** would improve potency in this isomeric series.



A methyl group on the dipyrido[3,2-b:2',3'-e]diazepinone ring system at N(5) or C(4) is required for good inhibition of RT in analogs of $1.^2$ In the isomeric dipyrido[2,3-b:2',3'-e]diazepinones, only the N-methyl amide analogs are accessible since a nitrogen atom occupies the position corresponding to C(4) in nevirapine (1) and **6a**. At the position corresponding to N(11) in nevirapine, we concentrated on the preferred N-ethyl and N-cyclopropyl substituents.²

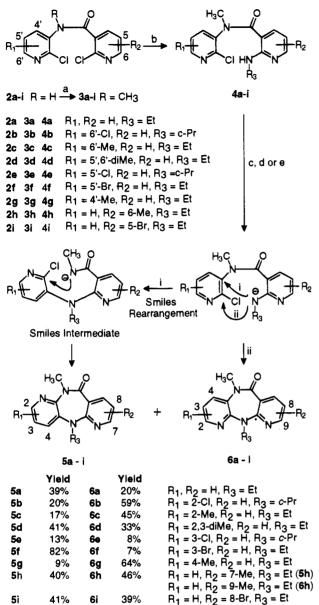
Chemistry

We applied the Smiles rearrangement (Scheme 1) to the synthesis of several of the analogs characterized in Table 1. Amides 2a-i are accessible by general methods previously described^{2,3} and are readily transformed to the N-methyl amides 3a-i. Reaction of these compounds with ethylamine or cyclopropylamine results in displacement of the chloro substituent activated by the adjacent carbonyl group to give the alkylamino derivatives 4a-i. Deprotonation and cyclization gives a mixture of the dipyrido [2,3-b:2',3'-e] diazepinones 5a-iand the dipyrido[3,2-b:2',3'-e]diazepinones **6a**-i. The ratio of isomers varies with the pyridine ring substituents. In some cases only a low yield of the rearranged tricyclic material 5 is obtained, even with conditions previously found to favor this product (LHMDS in THF at ambient temperature).³ The Smiles intermediate in the conversion of 4a to 5a and 6a has been characterized previously.³ The corresponding intermediates in the reactions of 4b-i were not characterized in these studies, although their presence was noted by TLC during the cyclization reactions of 4d,i. The reactions conducted under conditions favoring the rearrangement (cyclizations of 4b-d,f,g,i) were allowed to proceed to completion until only products 5 and 6 were visible by TLC. This typically involved extended reaction times compared to those previously reported,³ especially for those compounds 4 bearing electron donating $(R_1 = Me)$ substituents. The tricyclic isomers 4 and 5 were readily separated by chromatography, and the structure assignments were accomplished by NOE experiments.³

Some of the compounds described were obtained by further manipulation of dipyridodiazepinones above. We explored the electrophilic substitution of **5a** (Scheme 2) and found that nitration with nitronium tetrafluoroborate led to substitution at the 2-position of the more electron rich A-ring giving **5j**. Reaction with bromine in acetic acid did not give the analogous 2-bromo derivative, but instead bromination occurred at the 8-position of the C-ring giving **5i** which had already been

^{*} Abstract published in Advance ACS Abstracts, March 15, 1995.

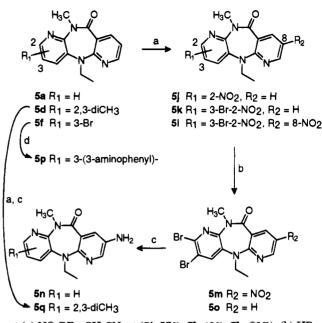
Scheme 1^a



^a (a) NaH or NaHMDS or KO^tBu, DMSO, rt, MeI; (b) EtNH₂ or c-PrNH₂, dioxane or xylene, sealed tube, heat; (c) LHMDS, THF, for **4a** (rt, 0.5 h), for **4b** (rt, 0.5 h), for **4c** (rt, 66 h), for **4d** (rt 24 h, reflux 1 h), for **4g** (rt, 48 h), for **4i** (rt, 18 h); (d) LHMDS, THF, -20 °C to rt (0.5 h) for **4f**; (e) NaH, xylene, reflux for **4e**, h.

prepared as in Scheme 1 above. Protonation of the A-ring pyridine nitrogen under the acidic reaction conditions may render this ring less reactive and favor bromination on the C-ring.

The 3-bromo compound **5f** was used for the synthesis of several derivatives (Scheme 2). Nitration gave a mixture of the mononitro derivative **5k** and the dinitro derivative **5l**, the ratio depending on the amount of nitronium tetrafluoroborate used. Compounds **5l** was transformed into the 8-amino derivative **5n** as follows. Heating in HBr/acetic acid resulted in replacement of the 2-nitro substituent on the A-ring with a bromo substituent⁷ to give the 2,3-dibromo 8-nitro derivative **5m**. Catalytic transfer hydrogenation⁸ then removed both halogens and reduced the nitro group to the amino substituent giving **5n**. The nitro group of **5k** could also be replaced giving the 2,3-dibromo derivative **5o**. The 3-aminophenyl derivative **5p** was also derived from **5f** Scheme 2^a



^a (a) NO₂BF₄, CH₃CN, rt (**5**j, 57%; **5**l, 43%, **5k**, 29%); (b) HBr, AcOH, 120 °C (**5m**, 63%, or **5o**, 57%); (c) ammonium formate, 10% Pd/C, EtOH (**5n**, 86%; **5q**, 63%); (d) 3-(tributylstannyl)aniline, Pd(Ph₃P)₂Cl₂, NMP, 115 °C, 50%.

by palladium-catalyzed cross-coupling⁹ with 3-(tributylstannyl)aniline.

The 2,3-dimethyl 8-amino derivative **5q** was obtained from the 2,3-dimethyldipyridodiazepinone **5d** (Scheme 2). We expected that nitration of **5d** would not occur on the A-ring since the only available position, the 4-position, is not readily subject to electrophilic substitution in pyridines. Nitration occurred exclusively on the C-ring giving the 2,3-dimethyl 8-nitro derivative which was reduced as above to the amine **5q**.

Biology

The in vitro RT inhibitory¹⁰ activity of dipyrido[2,3b]diazepinone **5a** and its derivatives is presented in Table 1. For comparison, data for corresponding derivatives of dipyrido[3,2-b]diazepinone **6a**¹¹ are included when available.

In almost every instance, the derivatives of **6a**, i.e., nevirapine analogs, are more potent inhibitors of RT. Since substitution at the 2-position of tricyclic 6a leads to an enhancement of enzyme inhibition.^{2,4} we expected that substitution at the corresponding 3-position of 5a should have a similar effect. A modest 2-fold increase in potency over the unsubstituted parent 5a (entry 2) is seen for the 3-chloro analog 5e (Table 1, entry 9) which mirrors the effect of this substituent in the dipyrido[3,2-b]diazepinone series (compare entries 2a and 9a). In contrast, the 3-(3-aminophenyl) derivative **5p** (entry 10) is inactive even though the corresponding dipyrido[3,2-b]diazepinone analog **6**p^{4,12} (entry 10a) is more potent than the parent **6a**. In compound **5g** (entry 11), a methyl group at the 4-position is found to extinguish inhibitory activity. The corresponding position is not available for substitution in derivatives of **6a**. Of the A-ring-substituted dipyrido[2,3-b]diazepinones synthesized, only the 2,3-dimethyl derivative 5d approached the analogous nevirapine derivative **6d** in potency (entries 7 and 7a).

Table 1. Inhibition of HIV-1 RT by Dipyridodiazepinones

entry	compd	$\mathbf{R_1}, \mathbf{R_2}$	\mathbb{R}_3	mp (°C)	recryst solvent	formula	Anal.	$\mathrm{IC}_{50}(\mu\mathrm{M})^a$
1	1							0.084 ^b
2	5a	Н	\mathbf{Et}	159 - 161	hexane	$C_{14}H_{14}N_4O$	C, H, N	1.3
2a	6a	Н	\mathbf{Et}	130 - 132	EtOAc/hexane	$C_{14}H_{14}N_4O$	C, H, N	0.13^{b}
3	5b	2-chloro	c-Pr	152 - 154	heptane	C ₁₅ H ₁₃ ClN ₄ O	C, H, N	1.0
3a	6e	3-chloro	c-Pr	143 - 144	hexane	C ₁₅ H ₁₃ N ₄ OCl	C, H, N	0.29
4	5j	2-nitro	\mathbf{Et}	142 - 144	EtOAc/hexane	$C_{14}H_{13}N_5O_3$	C, H, N	≫1.0 ^c
4a	6j	3-nitro	\mathbf{Et}	154 - 156	EtOAc/hexane	$C_{14}H_{13}N_5O_3$	C, H, N	$\gg 1.0^{b,c}$
5	5c	2-methyl	\mathbf{Et}	109 - 110	hexane	$C_{15}H_{16}N_4O$	C, H, N	1.76
5a	6k	3-methyl	\mathbf{Et}	94-96	hexane	$C_{15}H_{16}N_4O$	C, H, N	0.76^{b}
6	50	2,3-dibromo	\mathbf{Et}	206 - 210	heptane	$C_{14}H_{12}Br_2N_4O$	C, H, N	≫1.0 ^c
7	5d	2,3-dimethyl	\mathbf{Et}	145 - 147	hexane	$C_{16}H_{18}N_4O-0.25H_2O$	C, H, N	0.19
7a	6d	2,3-dimethyl	\mathbf{Et}	143 - 145	hexane	$C_{16}H_{18}N_4O$	C, H, N	0.24^{b}
8	5f	3-bromo	\mathbf{Et}	134 - 136	EtOAc/ ⁱ Pr ₂ O	$C_{14}H_{13}BrN_4O$	C, H, N	0.55
9	5e	3-chloro	c-Pr	219 - 220	EtOAc/hexane	C ₁₅ H ₁₃ ClN ₄ O	C, H, N	0.76
9a	6b	2-chloro	c-Pr	220 - 221	EtOAc/hexane	C ₁₅ H ₁₃ N ₄ OCl	C, H, N	0.09
10	5p	3-(3-aminophenyl)	\mathbf{Et}	206 - 208	EtOAc/hexane	C ₂₀ H ₁₉ N ₅ O-0.25EtOAc	C, H, N	≫1.0 ^c
10a	6p	2-(3-aminophenyl)	\mathbf{Et}	155 - 157	EtOAc/ ⁱ Pr ₂ O	$C_{20}H_{19}N_5O$	C, H, N	0.07
11	5g	4-methyl	\mathbf{Et}	110 - 112	hexane/CHCl ₃	$C_{15}H_{16}N_4O$	C, H, N	≫1.0°
12	5h	7-methyl	\mathbf{Et}	144-146	hexane	$C_{15}H_{16}N_4O$	C, H, N	≫1.0 ^c
12a	6h	9-methyl	\mathbf{Et}	79-93	hexane	$C_{15}H_{16}N_4O$	C, H, N	1.0^{b}
13	5 i	8-bromo	\mathbf{Et}	162 - 164	d	C ₁₄ H ₁₃ BrN ₄ O	C, H, N	≫1.0°
13a	6 i	8-bromo	\mathbf{Et}	142 - 144	d	C ₁₄ H ₁₃ BrN ₄ O	C, H, N	1.3
14	5n	8-amino	\mathbf{Et}	199 - 201	EtOAc/hexane	$C_{14}H_{15}N_5O$	C, H, N ^e	0.28
14a	6n	8-amino	\mathbf{Et}	193 - 194	CH ₂ ClCH ₂ Cl/hexane	$C_{14}H_{15}N_5O$ -0.5 H_2O	C, H, N ^f	0.13
15	5 q	2,3-dimethyl 8-amino	Et	208 - 211	ⁱ Pr ₂ O	$C_{16}H_{19}N_5O$	C, H, N	0.15

^{*a*} For details, see ref 2. ^{*b*} Data for these compounds were originally reported in ref 2. ^{*c*} Inhibition <35% at 1 μ M; IC₅₀ was not determined. ^{*d*} Purified by chromatography; no recrystallization necessary. ^{*e*} N: calcd, 26.01; found, 25.53. ^{*f*} C: calcd, 60.42; found, 60.94.

On the C-ring, our focus was the 8-amino substitution which is tolerated in the dipyrido[3,2-b]diazepinones^{2b} and other tricyclic RT inhibitors.⁵ The 8-aminodipyrido-[2,3-b]diazepinone **5n** is about 2-fold less effective in inhibiting RT than the nevirapine analog **6n**^{2b} (entries 14 and 14a) but is considerably more potent than the unsubstituted parent **5a**. This prompted the synthesis of the 2,3-dimethyl 8-amino derivative **5q** in which the best A-ring and C-ring substituents are combined. In this derivative (entry 15), there is a further increase in potency, and **5q** is the most potent RT inhibitor synthesized in this dipyrido[2,3-b]diazepinone series.

Conclusion

The dipyrido[2,3-b]diazepinones are generally weaker inhibitors of HIV-1 RT than the isomeric nevirapine analogs. Although inhibitory activity can be enhanced by the appropriate combination of A- and C-ring substituents, the inherent low potency of the series when compared to other non-nucleoside RT inhibitors makes it unattractive for further development.

Experimental Section

General experimental details are as described in refs 2 and 3. Representative reactions for the conversions of 4 to 5 and 6 are as follows (spectroscopic data for all final products are given below). All J values are reported in hertz (Hz).

Reaction of 4f To Give 5f and 6f. To a solution of **4f** (1.04 g, 2.83 mmol) in THF (20 mL) cooled to -20 °C under argon was added dropwise LHMDS (1 M in THF, 3.1 mL). The mixture was stirred coming to room temperature for 35 min. The reaction mixture was evaporated to dryness and fractionated directly by flash chromatography (EtOAc/hexane, 1/9). The major product **5f** eluted first (0.768 g, 82%). Further elution gave the minor product **6f** (0.062 g, 7%).

Reaction of 4g To Give 5g and 6g. To a solution of **4g** (1.726 g, 5.67 mmol) in THF (12 mL) cooled on ice under argon was added dropwise LHMDS (1 M in THF, 6.0 mL). The mixture was allowed to warm to room temperature and stirred for 48 h. The mixture was diluted with EtOAc, washed with water, dried, filtered, and evaporated. The residue was dissolved in ${}^{12}P_{2}O$ (20 mL), and the major product **6g** (0.997

g, 64%) was collected by filtration. Fractionation of the supernatant by preparative layer chromatography (EtOAc/hexane, 1/5) gave the minor product 5g (0.131 g, 9%).

Reaction of 4h To Give 5h and 6h. To a solution of **4h** (2.90 g, 9.54 mmol) in xylene (15 mL) was added NaH (50% in oil, 0.49 g, 10.2 mmol). The mixture was heated at reflux for 45 min and cooled to room temperature and the reaction quenched with ethanol. The mixture was diluted with EtOAc, washed with water, dried, filtered, and evaporated. The residue was fractionated by chromatography over silica gel (EtOAc/hexane 15/85) to give **5h** (1.02 g, 40%) followed by **6h** (1.18 g, 46%).

Spectroscopic Data for Compounds 5b-i and 6b-i. 5b: ¹H NMR (CDCl₃) δ 8.44 (1H, dd, J = 2, 5), 8.13 (1H, dd, J = 2, 8), 7.70 (1H, d, J = 8), 7.16 (1H, d, J = 8), 7.09 (1H, dd, J = 5, 8), 3.55 (3H, s), 3.49 (1H, m), 1.05 (1H, m), 0.91 (1H, m), 0.68 (1H, m), 0.44 (1H, m); MS (CI) 301 (MH⁺). Anal. (C₁₅H₁₃ClN₄O) C, H, N.

6b: ¹H NMR (CDCl₃) δ 8.48 (1H, dd, J = 2, 5), 8.10 (1H, dd, J = 2, 8), 7.43 (1H, d, J = 8), 7.12 (1H, d, J = 8), 7.07 (1H, dd, J = 5, 8), 3.69 (1H, m), 3.45 (3H, s), 1.03–1.00 (2H, m), 0.54–0.46 (2H, m); MS (CI) 301 (MH⁺). Anal. (C₁₅H₁₃ClN₄O) C, H, N.

5c: ¹H NMR (CDCl₃) δ 8.32 (1H, dd, J = 2, 5), 8.07 (1H, dd, J = 2, 8), 7.34 (1H, d, J = 8), 6.99 (1H, dd, J = 5, 8), 6.95 (1H, d, J = 8), 4.2 (1H, br), 3.62 (3H, s), 3.55 (1H, br), 2.47 (3H, s), 1.22 (3H, t, J = 7); MS (CI) 269 (MH⁺). Anal. (C₁₅H₁₆N₄O) C, H, N.

6c: ¹H NMR (CDCl₃) δ 8.37 (1H, dd, J = 2, 5), 8.08 (1H, dd, J = 2, 8), 7.36 (1H, d, J = 8), 6.98 (1H, dd, J = 5, 8), 6.92 (1H, d, J = 8), 4.18 (2H, q, J = 7), 3.47 (3H, s), 2.45 (3H, s), 1.24 (3H, t, J = 7); MS (CI) 269 (MH⁺). Anal. (C₁₅H₁₆N₄O) C, H, N.

5d: ¹H NMR (CDCl₃) δ 8.31 (1H, dd, J = 2, 5), 8.06 (1H, dd, J = 2, 8), 7.18 (1H, s), 6.97 (1H, dd, J = 5, 8), 4.2 (1H, br), 3.60 (3H, s), 3.55 (1H, br), 2.41 (3H, s), 2.23 (3H, s), 1.22 (3H, t, J = 7); MS (CI) 283 (MH⁺). Anal. (C₁₆H₁₈N₄O·0.25H₂O) C, H, N.

6d: ¹H NMR (CDCl₃) δ 8.35 (1H, dd, J = 2, 5), 8.06 (1H, dd, J = 2, 8), 7.18 (1H, s), 6.96 (1H, dd, J = 5, 8), 4.16 (2H, q, J = 7), 3.48 (3H, s), 2.39 (3H, s), 2.26 (3H, s), 1.23 (3H, t, J = 7); MS (CI) 283 (MH⁺). Anal. (C₁₆H₁₈N₄O) C, H, N.

5e: ¹H NMR (CDCl₃) δ 8.43 (1H, dd, J = 2, 5), 8.17 (1H, d, J = 2), 8.12 (1H, dd, J = 2, 8), 7.70 (1H, d, J = 2), 7.08 (1H, dd, J = 5, 8), 3.54 (3H, s), 3.48 (1H, m), 1.08 (1H, m), 0.97

 $(1H,\,m),\,0.68\,(1H,\,m),\,0.46\,(1H,\,m);\,MS\,(CI)\,301\,(MH^+).$ Anal. $(C_{15}H_{13}ClN_4O)$ C, H, N.

6e: ¹H NMR (CDCl₃) δ 8.48 (1H, dd, J = 2, 5), 8.21 (1H, d, J = 2), 8.09 (1H, dd, J = 2, 8), 7.45 (1H, d, J = 2), 7.07 (1H, dd, J = 5, 8), 3.67 (1H, m), 3.47 (3H, s), 0.99 (2H, m), 0.56 (1H, m), 0.45 (1H, m); MS (CI) 301 (MH⁺). Anal. (C₁₅H₁₃-ClN₄O) C, H, N.

5f: ¹H NMR (CDCl₃) δ 8.37 (1H, dd, J = 2, 5), 8.26 (1H, d, J = 2), 8.11 (1H, dd, J = 2, 8), 7.56 (1H, d, J = 2), 7.05 (1H, dd, J = 5, 8), 4.3–3.5 (2H, br), 3.59 (3H, s), 1.25 (3H, t, J = 7); MS (CI) 333 (MH⁺). Anal. (C₁₄H₁₃BrN₄O) C, H, N.

6f: ¹H NMR (CDCl₃) δ 8.40 (1H, dd, J = 2, 5), 8.23 (1H, d, J = 2), 8.10 (1H, dd, J = 2, 8), 7.59 (1H, d, J = 2), 7.03 (1H, dd, J = 5, 8), 4.15 (2H, q, J = 7), 3.50 (3H, s), 1.24 (3H, t, J = 7); MS (CI) 333 (MH⁺). Anal. (C₁₄H₁₃BrN₄O) C, H, N.

5g: ¹H NMR (CDCl₃) δ 8.36 (1H, dd, J = 2, 5), 8.14 (2H, m), 6.97 (2H, m), 4.66 (1H, m), 3.62 (3H, s), 3.40 (1H, m), 2.36 (3H, s), 1.30 (3H, t, J = 7); MS (CI) 269 (MH⁺). Anal. (C₁₅H₁₆N₄O) C, H, N.

6g: ¹H NMR (CDCl₃) δ 8.36 (1H, dd, J = 2, 5), 8.09 (1H, d, J = 5), 8.05 (1H, dd, J = 2, 8), 7.01 (1H, dd, J = 5, 8), 6.92 (1H, d, J = 5), 4.17 (2H, m), 3.36 (3H, s), 2.35 (3H, s), 1.27 (3H, t, J = 7); MS (CI) 269 (MH⁺). Anal. (C₁₅H₁₆N₄O) C, H, N.

5h: ¹H NMR (CDCl₃) δ 8.20 (1H, dd, J = 2, 5), 7.98 (1H, d, J = 8), 7.45 (1H, dd, J = 2, 8), 7.10 (1H, dd, J = 5, 8), 6.84 (1H, d, J = 8), 4.2 (1H, br), 3.60 (3H, s), 3.55 (1H, br), 2.46 (3H, s), 1.21 (3H, t, J = 7); MS (CI) 269 (MH⁺). Anal. (C₁₅H₁₆N₄O) C, H, N.

6h: ¹H NMR (CDCl₃) δ 8.19 (1H, dd, J = 2, 5), 7.97 (1H, d, J = 8), 7.46 (1H, dd, J = 2, 8), 7.07 (1H, dd, J = 5, 8), 6.84 (1H, d, J = 8), 4.18 (2H, m), 3.49 (3H, s), 2.47 (3H, s), 1.24 (3H, t, J = 7); MS (CI) 269 (MH⁺). Anal. (C₁₅H₁₆N₄O) C, H, N.

5i: ¹H NMR (CDCl₃) δ 8.36 (1H, d, J = 2), 8.24 (1H, dd, J = 2, 5), 8.19 (1H, d, J = 2), 7.45 (1H, dd, J = 2, 8), 7.14 (1H, dd, J = 5, 8), 4.2 (1H, br), 3.61 (3H, s), 3.5 (1H, br), 1.22 (3H, t, J = 7); MS (CI) 333 (MH⁺). Anal. (C₁₄H₁₃BrN₄O) C, H, N. **6**i: ¹H NMR (CDCl₃) δ 8.41 (1H, d, J = 3), 8.22 (1H, dd, J = 3)

= 2, 5), 8.19 (1H, d, J = 3), 7.50 (1H, dd, J = 2, 8), 7.12 (1H, dd, J = 5, 8), 4.16 (2H, q, J = 7), 3.50 (3H, s), 1.25 (3H, t, J = 7); MS (CI) 333 (MH⁺). Anal. (C₁₄H₁₃BrN₄O) C, H, N.

5-Ethyl-11-methyl-2-nitrodipyrido[2,3-*b*:2',3'-*e*][1,4]**diazepin-10-one** (**5j**). To a solution of **5a** (0.089 g, 0.35 mmol) in acetonitrile (4 mL) was added nitronium tetrafluoroborate (85%, 0.061 g) as a solid. After 0.5 h the mixture was diluted with EtOAc, washed with water, dried, filtered, and evaporated. The residue was fractionated by preparative layer chromatography (CH₂Cl₂) to give **5j** (0.059 g, 0.20 mmol, 57%): mp 142-144 °C (EtOAc/hexane); ¹H NMR (CDCl₃) δ 8.41 (1H, dd, J = 2, 5), 8.14 (1H, dd, J = 2, 8), 8.08 (1H, d, J= 9), 7.66 (1H, d, J = 9), 7.11 (1H, dd, J = 5, 8), 4.01 (2H, br), 3.68 (3H, s), 1.28 (3H, t, J = 7); MS (CI) 300 (MH⁺). Anal. (C₁₄H₁₃N₅O₃) C, H, N.

3-Bromo-5-ethyl-11-methyl-2-nitrodipyrido[2,3-b:2',3'e][1,4]diazepin-10-one (5k) and 3-Bromo-5-ethyl-11-methyl-2,8-dinitrodipyrido[2,3-b:2',3'-e][1,4]diazepin-10-one (51). To a solution of **5f** (0.150 g, 0.45 mmol) in acetonitrile (4 mL) stirred at room temperature was added nitronium tetrafluoroborate (85%, 0.164 g) portionwise as a solid over 1 h. The mixture was diluted with EtOAc, washed, dried, filtered, and evaporated. Fractionation of the residue over silica gel (CH₂-Cl₂) gave (a) the dinitro derivative 51 (0.081 g, 0.19 mmol, 43%): mp 224-227 °C (EtOAc/ⁱPr₂O); ¹H NMR (CDCl₃) δ 9.22 (1H, d, J = 3), 8.93 (1H, d, J = 3), 7.82 (1H, s), 4.09 (2H, q, J = 7), 3.61 (3H, s), 1.33 (3H, t, J = 7); MS (CI) 423 (MH^+) . Anal. $(C_{14}H_{11}N_6O_5Br)$ C, H, N. (b) the mononitro derivative 5k (0.049 g, 0.13 mmol, 29%): mp 186-188 °C (EtOAc/hexane); ¹H NMR (CDCl₃) δ 8.42 (1H, dd, J = 2, 5), 8.14 (1H, dd, J = 2, 5) 2, 8), 7.75 (1H, s), 7.13 (1H, dd, J = 5, 8), 3.96 (2H, br), 3.60 (3H, s), 1.28 (3H, t, J = 7); MS (CI) 378 (MH^+) . Anal. $(C_{14}H_{12}N_5O_3Br)$ C, H, N.

8-Amino-5-ethyl-11-methyldipyrido[2,3-b:2',3'-e][1,4]diazepin-10-one (5n). A solution of 5l (0.044 g, 0.10 mmol) in 30% HBr/AcOH (0.4 mL) was heated in a sealed tube at 120 °C for 5 h. The mixture was cooled to room temperature, diluted with EtOAc/water, and washed with 10% aqueous NaOH. The organic phase was separated, dried, filtered, and evaporated to give 2,3-dibromo-5-ethyl-11-methyl-8-nitrodipy-rido[2,3-b:2',3'-e][1,4]diazepin-10-one (**5m**) (0.029 g, 0.063 mmol, 63%): mp 234-237 °C (EtOAc); ¹H NMR (CDCl₃) δ 9.17 (1H, d, J = 3), 8.89 (1H, d, J = 3), 7.63 (1H, s), 4.05 (2H, br), 3.58 (3H, s), 1.26 (3H, t, J = 7). Anal. (C₁₄H₁₁N₅O₃Br₂) C, H, N.

A mixture of **5m** (0.041 g, 0.09 mmol), ammonium formate (0.641 g), and 10% Pd/C (0.041 g) in EtOH (5 mL) was stirred at room temperature under N₂ for 3 days. The mixture was diluted with EtOAc, washed, dried, filtered, and evaporated to give the product **5n** (0.021 g, 0.078 mmol, 86%): mp 199–201 °C (EtOAc); ¹H NMR (CDCl₃) δ 8.19 (1H, dd, J = 2, 5), 7.85 (1H, d, J = 3), 7.44 (2H, m), 7.11 (1H, dd, J = 5, 8), 4.13 (1H, br), 3.62 (3H, s), 3.56 (3H, br $2 \times$ NH, N-CHCH₃), 1.21 (3H, t, J = 7); MS (CI) 270 (MH⁺). Anal. (C₁₄H₁₅N₅O) H, N; C: calcd, 26.00; found, 25.53.

2,3-Dibromo-5-ethyl-11-methyldipyrido[**2,3-b:2',3'-e**][**1,4]-diazepin-10-one** (**50**). A solution of **5k** (0.029 g, 0.077 mmol) in 30% HBr/AcOH (0.2 mL) was heated in a sealed tube at 120 °C for 1.5 h. The mixture was diluted with EtOAc, washed with aqueous K_2CO_3 , dried, filtered, and evaporated. The residue was purified by preparative layer chromatography (EtOAc/hexane) to give **50** which crystallized from heptane (0.018 g, 0.044 mmol, 57%): mp 206-210 °C (heptane); ¹H NMR (CDCl₃) δ 8.36 (1H, dd, J = 2, 5), 8.11 (1H, dd, J = 2, 7), 7.59 (1H, s), 7.06 (1H, dd, J = 5, 7), 3.95 (2H, br), 3.58 (3H, s), 1.24 (3H, t, J = 7); MS (CI) 411 (MH⁺). Anal. (C₁₄H₁₂N₄OBr₂) C, H, N.

8-Amino-5-ethyl-2,3,11-trimethyldipyrido[2,3-b:2',3'-e]-[1,4]diazepin-10-one (5q). To a solution of 5d (0.082 g, 0.29 mmol) in acetonitrile (3 mL) stirred at room temperature was added nitronium tetrafluoroborate (85%, 0.33 g) as a solid in portions over 1 h. The mixture was stirred for an additional 0.5 h, the reaction quenched with aqueous K_2CO_3 , and the mixture extracted with EtOAc. The organic phase was dried, filtered, and evaporated, and the residue was fractionated over silica gel (EtOAc/hexane) to give (a) 8-nitro-5-ethyl-2,3,11trimethyldipyrido[2,3-b:2',3'-e][1,4]diazepin-10-one (0.023 g, 0.070 mmol, 24%) and (b) recovered 5d (0.017 g, 0.060 mmol, 21%). The nitro derivative (0.023 g, 0.070 mmol) was dissolved in ethanol (5 mL), and ammonium formate (0.325 g) and 10%Pd/C (0.032 g) were added. The mixture was stirred under argon for 2 h when TLC showed complete consumption of starting material. The reaction mixture was diluted with EtOAc and water, and the organic phase was separated, dried, filtered, and evaporated. Crystallization of the residue from ⁱPr₂O gave **5q** (0.013 g, 0.044 mmol, 63%): mp 208-211 °C $({}^{i}Pr_{2}O); {}^{1}H NMR (CDCl_{3}) \delta 7.81 (1H, d, J = 3), 7.40 (1H, d, J = 3)$ = 3), 7.15 (1H, s), 4.1 (1H, br), 3.59 (3H, s), 3.5 (3H, br, NH₂, N-CHCH₃), 2.39 (3H, s), 2.22 (3H, s), 1.18 (3H, t, J = 7). Anal. (C₁₆H₁₉N₅O) C, H, N.

3-(3-Aminophenyl)-5-ethyl-11-methyldipyrido[2,3-b: 2',3'-e][1,4]diazepin-10-one (5p). (a) 3-(Tributylstannyl)aniline. To a solution of 3-bromoaniline (0.537 g, 3.1 mmel) in THF (15 mL) cooled below -60 °C was added tert-butyllithium (1.7 M in pentane, 7.5 mL, 12.75 mmol) at such a rate that the internal temperature did not exceed -50 °C. The mixture was stirred at -50 °C for an additional 20 min, and tributyltin chloride (1.0 mL, 3.6 mmol) was added all at once. The mixture was stirred for 15 min, the reaction quenched with aqueous potassium fluoride,¹³ and the mixture allowed to warm to room temperature. The mixture was diluted with EtOAc, washed, dried, filtered, and evaporated. Chromatography of the residue over silica gel (EtOAc/hexane) gave 3-(tributylstannyl)aniline as an oil (0.951 g, 2.4 mmol, 78%): ¹H NMR (CDCl₃) δ 7.13 (1H, m), 6.87 (1H, m), 6.80 (1H, m), 6.65 (1H, m), 3.60 (2H, br, NH), $1.51 (6H, m, 3 \times CH_2)$, 1.34 $(6H, m, 3 \times CH_2), 1.06 (6H, m, 3 \times CH_2), 0.89 (9H, t, J = 7, 3)$ \times CH₃).

(b) A solution of 5f(0.032 g, 0.10 mmol), 3-(tributylstannyl)aniline (0.102 g, 0.27 mmol), and Pd(Ph₃P)₂Cl₂ (0.005 g) in *N*-methylpyrrolidinone was heated at 115 °C in a sealed tube for 5.5 h. The mixture was cooled to room temperature, and tetrabutylammonium fluoride (1 M in THF, 1 mL) was added. After 18 h the mixture was diluted with EtOAc, washed, dried, filtered, and evaporated. The residue was fractionated by preparative layer chromatography (EtOAc/hexane) to give 5p (0.018 g, 0.05 mmol, 50%): mp 206-208 °C (EtOAc/hexane); ¹H NMR (CDCl₃) δ 8.41 (1H, d, J = 2), 8.37 (1H, dd, J = 2, 5), 8.13 (1H, dd, J = 2, 8), 7.59 (1H, d, J = 2), 7.25 (1H, m), 7.04(1H, dd, J = 5, 8), 6.91 (1H, m), 6.83 (1H, m), 6.73 (1H, m),4.20 (1H, br), 3.80 (2H, NH₂), 3.75 (1H, br), 3.66 (3H, s), 1.27 $(3H, t, J = 7); MS (CI) 346 (MH^+). Anal. (C_{20}H_{19}N_5O^-)$ 0.25EtOAc) C, H, N.

Acknowledgment. We thank Scot Campbell for conducting the NOE experiments necessary to establish the structures of isomeric dipyridodiazepinones. Mass spectra were recorded by Roger Dinallo and Walter Davidson, and we are grateful to Grace Chow, Eva David, Joe Wu, and Peter Grob for assaying the compounds against reverse transcriptase.

Supplementary Material Available: Characterization (melting points, ¹H NMR and mass spectral data, and elemental analyses) of intermediates 2b-d,f,h,i, 3b-d,g-i, and 4c,d,f-i (3 pages). Ordering information is given on any current masthead page.

References

- Merluzzi, V.; Hargrave, K. D.; Labadia, M.; Grozinger, K.; Skoog, M.; Wu, J. C.; Shih, C.-K.; Eckner, K.; Hattox, S.; Adams, J.; Rosenthal, A. S.; Faanes, R.; Eckner, R. J.; Koup, R. A.; Sullivan, J. L. Inhibition of HIV-1 replication by a Non-Nucleoside Reverse
- J. L. Infibition of HIV-1 replication by a Non-Nucleoside reverse Transcriptase Inhibitor. Science 1990, 250, 1411-1413.
 (a) Hargrave, K. D.; Proudfoot, J. R.; Grozinger, K. G.; Cullen, E.; Kapadia, S. R.; Patel, U. R.; Fuchs, V. U.; Mauldin, S. C.; Vitous, J.; Behnke, M. L.; Klunder, J. M.; Pal, K.; Skiles, J. W.; McNeil, D. W.; Rose, J. M.; Chow, G. C.; Skoog, M. T.; Wu, J. C.; Schmidt, G.; Engel, W. W.; Eberlein, W. G.; Saboe, T. D.; Campbell, S. J.; Rosenthal, A. S.; Adams, J. Novel non-nucleoside inhibitor of HIV-1 revents to constitute of a provide avoide of the state of the state of HIV-1 revents to constitute of the state (2)inhibitors of HIV-1 reverse transcriptase. 1. Tricyclic pyridobenzo- and dipyridodiazepinones. J. Med. Chem. 1991, 34, 2231–2241. (b) Hargrave, K. D.; Proudfoot, J. R.; Adams, J.;

Grozinger, K. G.; Schmidt, G.; Engel, W.; Trummlitz, G.; Eberlein, W. 5,11-Dihydro-6H-dipyrido[3,2-b:2',3'-e][1,4]diazepines and their use in the prevention or treatment of HIV infection.
U.S. Patent 5,366,972, Nov. 22, 1994.
(3) Proudfoot, J. R.; Patel, U. R.; Campbell, S. J. A novel Smiles

- rearrangement gives access to the A-ring pyridine isomers of the nevirapine ring system. J. Org. Chem. 1993, 58, 6996-7000. Proudfoot, J.; Hargrave, K.; Grozinger, K.; Cullen, E.; Maul-din,S.; Kapadia, S.; Patel, U.; Fuchs, V.; McNeil, D.; Ragahavan, P.; David, E.; Grob, P.; Rose, J.; Shih, C.-K.; Adams, J. S. Subtinted distributed discretion of the reasonable of the second se 2-Substituted dipyridodiazepinones are potent inhibitors of HIV-1 reverse transcriptase and possess activity against the 11141 Teverse transformed and possess activity against the Y181C mutant enzyme. XIIIth International Symposium on Medicinal Chemistry, Paris, France, September 1994; Abstract P211.
- (5) Klunder, J. M.; Hargrave, K. D.; West, M.; Cullen, E.; Pal, K.; Behnke, M. L.; Kapadia, S. R.; McNeil, D. W.; Wu, J. C.; Chow, G. C.; Adams, J. Novel non-nucleoside inhibitors of HIV-1 dibenzoxazepinones. J. Med. Chem. 1992, 35, 1887-1897.
- Terrett, N. K.; Bojanic, D.; Merson, J. R.; Stephenson, P. T. (6)Imidazo[2',3':6,5]dipyrido[3,2-b:2',3'-e]-1,4-diazepines: non-nucleoside HIV-1 reverse transcriptase inhibitors with greater enzyme affinity than nevirapine. Bioorg. Med. Chem. Lett. 1992, , 1745–1750.
- (7) Den Hertog, H. J.; Jouwersma, C.; Van Der Wal, A. A.; Willebrands-Schogt, E. C. C. Synthesis of 2-amino-5-ethoxypy-ridine. Recl. Trav. Chim. Pays-Bas 1949, 68, 275-285.
- Ram, S.; Ehrenkaufer, R. E. A general procedure for mild and (8)rapid reduction of aliphatic and aromatic nitro compounds using ammonium formate as a catalytic hydrogen transfer agent. Tetrahedron Lett. 1984, 25, 3415-3418. (9) Yamamoto, Y.; Azuma, Y.; Mitoh, H. General method for
- synthesis of bipyridines: Palladium catalyzed cross-coupling reaction of trimethylstannylpyridines with bromopyridines. Synthesis 1**986**, 564–565.
- (10) For details of the enzyme assay, see ref 2.
- (11) The numbering of the two ring systems differs. and the 2-, 3-, and 7-positions of the dipyrido[2,3-b]diazepinones correspond to the 3-, 2-, and 9-positions of the dipyrido[3,2-b]diazepinones.
- (12) The synthesis of 6p will be presented elsewhere. J. Proudfoot, manuscript in preparation. (13) Leibner, J. E.; Jacobus, J. Facile product isolation from orga-
- nostannane reductions of organic halides. J. Org. Chem. 1979, 44, 449-450.

JM940624D